Genie® AWP[™]-20S, AWP-25S, AWP-30S, AWP-36S & AWP-40S

Specifications

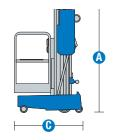
Models	AWP	AWP-20S AWP-25S		AWP-30S		
Measurements	US	METRIC	US	METRIC	US	METRIC
Working height max. ⁽¹⁾	26 ft 1 in	8.10 m	30 ft 9 in	9.50 m	35 ft 6 in	11.0 m
Platform height	20 ft 1 in	6.10 m	24 ft 9 in	7.50 m	29 ft 6 in	9.00 m
A Height - stowed (standard)	6 ft 6 in	1.98 m	6 ft 6 in	1.98 m	6 ft 6 in	1.98 m
B Height Tilted back ⁽²⁾ (standard)		-		-		-
Length - stowed (standard)	4 ft 1 in	1.24 m	4 ft 3.5 in	1.31 m	4 ft 5 in	1.35 m
Length - tilted back ⁽²⁾		-		-		-
() Width	2 ft 5 in	0.74 m	2 ft 5 in	0.74 m	2 ft 5 in	0.74 m
Productivity						
Lift capacity	350 lb	159 kg	350 lb	159 kg	350 lb	159 kg
G Outrigger footprint (I/w) (standard)	5 ft 1 in/4 ft 5 in	1.55/1.35 m	5ft 9in/5ft 1in	1.75/1.55 m	6ft 4in/5ft 8in	1.93/1.73 m
Corner access ⁽³⁾ (standard)	1 ft 3 in	0.38 m	1 ft 7 in	0.48 m	1 ft 10 in	0.56 m
• U Wall access front/side (standard)	6 in/1 ft 1 in	0.15/0.33 m	7 in/1 ft 5 in	0.18/0.43 m	8 in/1 ft 9 in	0.20/0.53 m
Standard platform dimensions (l/w/h)	27/26/44.75 in	0.69/0.66/1.14 m	27/26/44.75 in	0.69/0.66/1.14m	27/26/44.75 in	0.69/0.66/1.14 m
Gated standard platform dimensions (I/w/h)	27/26/44.75 in	0.69/0.66/1.14 m	27/26/44.75 in	0.69/0.66/1.14m	27/26/44.75 in	0.69/0.66/1.14 m
Gated narrow platform dimensions (I/w/h)	26/20/44.75 in	0.66/0.51/1.14m	26/20/44.75 in	0.66/0.51/1.14m	26/20/44.75 in	0.66/0.51/1.14 m
Weight and Floor Loading ⁽⁴⁾						
AC models	677 lb	307 kg	727 lb	330 kg	777 lb	352 kg
DC models	766 lb	347 kg	817 lb	371 kg	867 lb	393 kg
Occupied floor pressure	0.35 psi	2.40 kPa	0.28 psi	1.90 kPa	0.24 psi	1.65 kPa

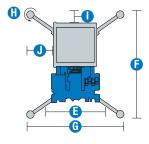
Models	AWP-36S		AWP-40S		
Measurements	US	METRIC	US	METRIC	
Working height max. ⁽¹⁾	42 ft 5 in	13.10 m	46 ft 3 in	14.30 m	
Platform height	36 ft 5 in	11.10 m	40 ft 3 in	12.30 m	
A Height - stowed (standard)	9ft 1.5 in	2.78 m	9ft 1.5 in	2.78 m	
B Height Tilted back ⁽²⁾ (standard)	6 ft 3.5 in	1.92 m	6 ft 6 in	1.98 m	
C Length - stowed (standard)	4 ft 7 in	1.40 m	4 ft 8 in	1.42 m	
Length - tilted back ⁽²⁾	9ft 9in	2.97 m	9 ft 9 in	2.97 m	
Width	2 ft 5 in	0.74 m	2 ft 5 in	0.74 m	

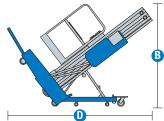
Productivity				
Lift capacity	350 lb	159 kg	300 lb	136 kg
🕞 🕒 Outrigger footprint (I/w) (standard)	6ft 11 in/6ft 3 in	2.12/1.91 m	7 ft 5 in/6 ft 9 in	2.26/2.06 m
Corner access ⁽³⁾ (standard)	2 ft 5 in	0.74 m	2 ft 7 in	0.79 m
Wall access front/side (standard)	1 ft 2 in/2 ft 1 in	0.36/0.64 m	1 ft 3 in/2 ft 4 in	0.38/0.71 m
Standard platform dimensions (I/w/h)	27/26/44.75 in	0.69/0.66/1.14 m	27/26/44.75 in	0.69/0.66/1.14 m
Gated standard platform dimensions (l/w/h)	27/26/44.75 in	0.69/0.66/1.14m	27/26/44.75 in	0.69/0.66/1.14 m
Gated narrow platform dimensions (I/w/h)	26/20/44.75 in	0.66/0.51/1.14m	26/20/44.75 in	0.66/0.51/1.14 m
Weight and Floor Loading ⁽⁴⁾				
AC models	1,017 lb	461 kg	1,040 lb	472 kg
DC models	1,107 lb	502 kg	1,130 lb	513 kg

worgint and froor Loading				
AC models	1,017 lb	461 kg	1,040 lb	472 kg
DC models	1,107 lb	502 kg	1,130 lb	513 kg
Occupied floor pressure	0.23 psi	1.60 kPa	0.20 psi	1.37 kPa

Power		Sound and Vibration Levels		
Power source - AC models	110V/50-60 Hz 220V/50-60 Hz	Sound Pressure level (ground workstation)	< 70 dBA	
Power source - DC models	12V DC	Sound Pressure level (platform workstation) Vibrations	< 70 dBA < 2.5 m/s ²	-







The metric equivalent of working height adds 2 m to platform height. U.S. adds 6 ft to platform height.
 Gradeability applies to driving on slopes and may vary depending on options and machine configurations. See operator's manual for

- (2) Gradeability applies to driving on soles and may vary depending on options and machine configurations. See operator's manual for details regarding slope ratings.
 (3) Weight refers to standard configuration and may vary depending on options and/or country standards.
 (4) Floor loading information is approximate and may vary depending on options and machine configurations. It should be used only with adequate safety factors.



Genie[®] AWP[™]-20S, AWP-25S, AWP-30S, AWP-36S & AWP-40S

SKU: Stock Models

- AWP20S01UE0010: AWP-20S, AC Power
- AWP25S01UE0023: AWP-25S, AC Power
- AWP30S01UE0022: AWP-30S, AC Power
- AWP36S01UE0012: AWP-36S, AC Power with Tilt-back frame
- AWP-40S, AC Power with Tilt-back frame*

* Build to Order

SKU: Stock Models

- AWP20S01UE0011: AWP-20S, DC Power
- AWP25S01UE0024: AWP-25S, DC Power
- AWP30S01UE0023: AWP-30S, DC Power
- AWP36S01UE0013: AWP-36S, DC Power with Tilt-back frame
- AWP40S01UE0016: AWP-40S, DC Power with Tilt-back frame

Op	tion availability	S	S+	Bt0
۲.	Wet battery (All DC models)	V	V	V
Power	Dry battery (DC)			0
P	12V 110/230V 50-60Hz worldwide smart charging system	v	V	V
	Descent light and alarm package		V	
3	Sliding mid-rail standard platform	 ✓ 	V	V
lo ^r	Gated standard platform			0
Platform	Gated narrow platform			0
F	Tool tray		0	0
	AC power cord to platform	v	V	V
assis	Standard base for all models	v	V	V
	Long cord 79"		0	0
	Lift Guard White Noise Alarm		0	0
	Auxiliary platform lowering	~	V	~
	Crane attachment point	 ✓ 	V	~
	Easy operation: rolls through standard doorways	~	V	~
	Fast load into pickup trucks	~	V	V
	Forklift pockets (Standard base only)	v	V	~
Ch	Ground fault interrupt	 ✓ 	V	~
	Heavy-duty design and mast	v	V	~
	LED lights confirm proper set-up	v	V	~
	Outrigger storage pockets	v	V	~
	Rocker base system for maneuverability	v	V	~
	Standard outriggers	v	V	V
	Tie-down attachment points	v	V	\sim

S Standard
S+ Standard +
BtO Build to Order
Standard Features
Options
Lightweight
Easy to Load and Transport
Cow Floor Loading



Genie Genuine Accessories⁽¹⁾

- Platform-locating laser light
- Fluorescent tube caddy

(1) More accessories available from Genie Genuine Parts.

Product specifications are subject to change without notice or obligation. Photographs and/or drawings herein are for illustrative purposes only. Refer to the appropriate Operator's Manual for instructions on proper equipment use. Failure to follow instructions in the Operator's Manual may result in serious injury or death. The only warranty applicable to our equipment is the standard written warranty applicable to the particular product and sale and we make no other warranty, express or implied. Products and services listed may be trademarks, service marks or trade names of Terex Corporation and/or their subsidiaries in the USA and many other countries. Terex, Genie, Xtra Capacity, Lift Power, Lift Gound, Lift Connect and Tech Pro Link are registered trademarks of Terex Corporation or its subsidiaries.

09/23



